

## **Cambridge International Examinations**

Cambridge International General Certificate of Secondary Education

IGCSE	3	,	
CANDIDATE NAME			
CENTRE NUMBER		CANDIDATE NUMBER	
MATHEMATICS		0	580/32
Paper 3 (Core)		October/Novemb	er 2015
			2 hours
Candidates answer or	n the Question Paper.		
Additional Materials:	Electronic calculator	Geometrical instruments	

## READ THESE INSTRUCTIONS FIRST

Write your Centre number, candidate number and name on all the work you hand in.

Write in dark blue or black pen.

You may use an HB pencil for any diagrams or graphs.

Do not use staples, paper clips, glue or correction fluid.

DO NOT WRITE IN ANY BARCODES.

Answer all questions.

If working is needed for any question it must be shown below that question.

Tracing paper (optional)

Electronic calculators should be used.

If the degree of accuracy is not specified in the question, and if the answer is not exact, give the answer to three significant figures. Give answers in degrees to one decimal place.

For  $\pi$ , use either your calculator value or 3.142.

At the end of the examination, fasten all your work securely together.

The number of marks is given in brackets [ ] at the end of each question or part question.

The total of the marks for this paper is 104.

The syllabus is approved for use in England, Wales and Northern Ireland as a Cambridge International Level 1/Level 2 Certificate.



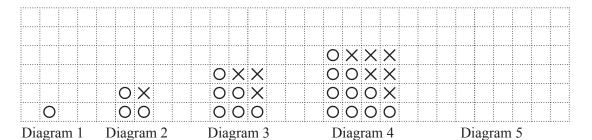


1	(a)	Write down in figures the number twenty one million.
	(b)	Answer(a)[1] Write down the four factors of 21.
	(c)	<i>Answer(b)</i> ,
	(d)	Answer(c)[1]  Put brackets in this calculation to make it correct.
	(u)	
		$210 + 21 \div 2.1 + 21 = 10$
	(e)	Write down the first two prime numbers after 21.
	(f)	Answer(e)
	(g)	$\frac{21}{210} = \frac{210}{\dots}$ Calculate $21^2 - \sqrt{21}$ .
	(h)	Answer(g)
		<i>Answer(h)</i> [1]
	(i)	Write down the value of 21 <sup>0</sup> .
		Answer(i)[1]
	(j)	Write 0.0021 in standard form.
		<i>Answer(j)</i> [1]
	(k)	Write down the lowest common multiple (LCM) of 21 and 15.

Answer(k).....[2]

[2]

2 Here are the first four diagrams in a sequence.




(a) On the grid, draw Diagram 5. [1]

**(b)** Complete the table below for Diagram 4 and Diagram 5.

Diagram number	Number of Os	Number of Xs	Total number of Os and Xs
1	1	0	1
2	3	1	4
3	6	3	9
4			
5			

© UCLES 2015 0580/32/O/N/15 **[Turn over** 

3 (a)



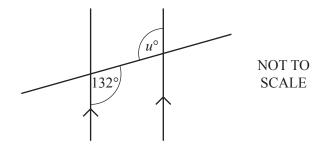
The diagram shows part of a net for a cuboid drawn on a  $1\,\mathrm{cm}^2$  grid.

(i) Complete the diagram for the net of the cuboid.

[1]

(ii)	Calculate the surface area of the cuboid.	
(iii)	Calculate the volume of the cuboid. Give the units of your answer.	Answer(a)(ii)cm <sup>2</sup> [2]
Its All The	lifferent cuboid has volume 60 cm <sup>3</sup> . sides are all integer lengths. of its sides have length greater than 1cm. e length of one of its sides is a square number. ite down the dimensions of the cuboid.	Answer(a)(iii)[3]
	Answer	(b) cm by cm by cm [2]

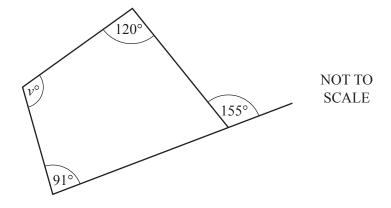
4 (a)



Find the value of *u*.

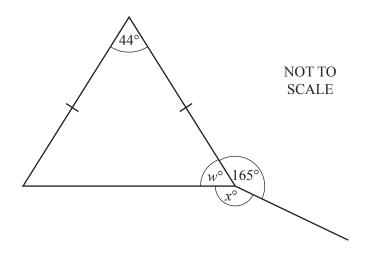


**(b)** 



Find the value of *v*.

**(c)** 



(i) Write down the mathematical name for this triangle.

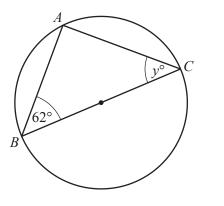
*Answer(c)*(i).....[1]

(ii) Find the value of w.

(iii) Find the value of x.

 $Answer(c)(iii) x = \dots [1]$ 

(d)



NOT TO SCALE

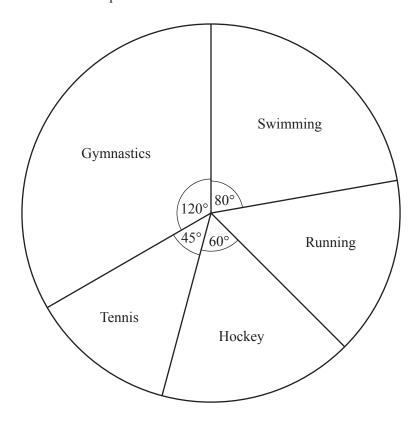
A, B and C lie on a circle with diameter BC.

(i) Find the value of y.

(ii) Write down the mathematical name for the straight line AB.

*Answer(d)*(ii) ......[1]

5 (a) Some children are asked what their favourite sport is. The results are shown in the pie chart.



(i) Complete the statements about the pie chart.

The sector angle for running is ...... degrees.

The least popular sport is .....

 $\frac{1}{6}$  of the children chose .....

Twice as many children chose \_\_\_\_\_\_ as \_\_\_\_\_[4]

(ii) Five more children chose swimming than hockey.

Use this information to work out the number of children who chose gymnastics.

[2]

**(b)** Ten boys go swimming.

The teacher records, in seconds, the time each boy takes to

- get ready for swimming
- swim one length.

These times are shown in the table below.

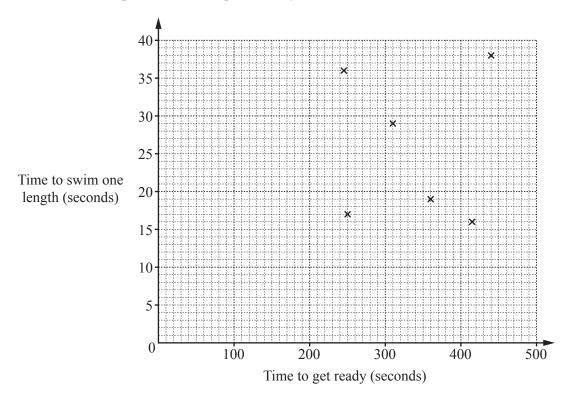
Boy	A	В	С	D	Е	F	G	Н	I	J
Time to get ready	310	250	360	245	440	415	290	420	480	400
Time to swim one length	29	17	19	36	38	16	40	32	20	30

(i) A boy is chosen at random.

Find the probability that he takes more than 300 seconds to get ready.

(ii) Complete the scatter diagram.

The first six points have been plotted for you.



(iii) Another boy takes 340 seconds to get ready.

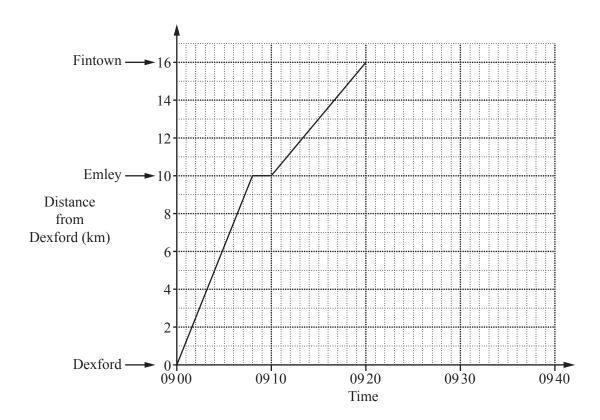
Can the scatter diagram be used to estimate the time it will take him to swim one length? Give a reason for your answer.

Answer(b)(iii)..... because

\_\_\_\_\_[1

A sv	weet s	shop sells lots of different types of sweets.		
(a)	(i)	Each large bag of mixed sweets is divided in the Each large bag has a total of 180 sweets.	he ratio mints: jellies: toffees = 5:2:8.	
		Calculate the number of sweets of each type in	ı a large bag.	
			4.400	
			Answer(a)(i) Mints =	
			Jellies =	
			Toffees = $\dots$ [3]	}]
	(ii)	The mass, m grams, of a small bag of sweets is	s 75 g, correct to the nearest gram.	
		Complete the statement about the value of $m$ .		
		4	Inquique (a)(ii)	77
<i>a</i> >	TP1		$lnswer(a)(ii) \leq m < [2]$	٦]
(b)		re are 156 g of sugar in a 240 g bar of chocolate.		
	(i)	Write 156 as a percentage of 240.		
			<i>Answer(b)</i> (i) % [1	[]
	(ii)	Work out the number of grams of sugar in a 1	2 <b>kilogram</b> bar of chocolate.	
	. ,			
			Answer(b)(ii) g [2	2]
	(iii)	Another bar of chocolate is made.		
		The mass is 35% greater than the 240 g bar.		
		Work out the mass of this chocolate bar.		
			Answer(b)(iii) g [2	7
			21115Wer (0)(111) g [2	-1

(c)	A gi	irl buys a large piece of fudge. eats $\frac{3}{10}$ herself and divides the rest equally between 4 friends.		
	Woı	rk out the fraction of this fudge that each friend receives.		
		Answer(c)		[2]
(d)		oriella and Max buy some bags of mints and some bags of toffees from the shop. cost of one bag of mints is <i>m</i> cents and the cost of one bag of toffees is <i>t</i> cents.		
	(i)	Gabriella buys 3 bags of mints and 5 bags of toffees for \$4.70.		
		Complete the equation.		
		$3m + 5t = \dots$		[1]
	(ii)	Max buys 4 bags of mints and 3 bags of toffees for \$3.70.		
		Write this information as an equation.		
		<i>Answer(d)</i> (ii) =		[2]
	(iii)	Solve your two equations to find the cost of a bag of mints and the cost of a bag of toffee You must show all your working.	es.	
		Answer(d)(iii) Cost of a bag of mints =	ents	
		Cost of a bag of toffees =	cents	[4]



The grid shows the travel graph for a train travelling from Dexford to Fintown, stopping at Emley.

(a) (i) Write down the distance the train travels in the first 8 minutes.

(ii) Calculate the average speed, in kilometres per hour, for the journey from Dexford to Fintown.

**(b)** The train waits at Fintown for 4 minutes.

The train then returns to Dexford without stopping at Emley.

The return speed of the train is 80 km/h.

(i) Complete the travel graph.

[2]

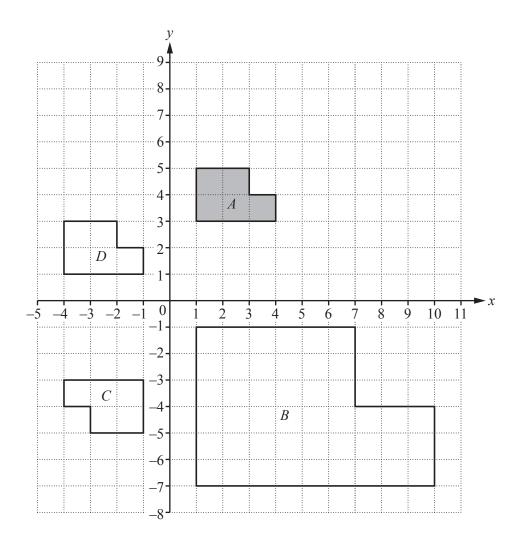
(ii) Change 80 km/h to metres per second.

*Answer(b)*(ii)..... m/s [2]

(c) Trains leave Dexford for Fintown every 75 minutes. The train that leaves Dexford at 0900 is the first train of the day.

Write down the time that the fourth train leaves Dexford for Fintown.

*Answer(c)* [2]



The diagram shows four shapes A, B, C and D.

- (a) Describe fully the **single** transformation that maps shape A onto
  - (i) shape B,

Answer(a)(i).....

(ii) shape C,

Answer(a)(ii) .....

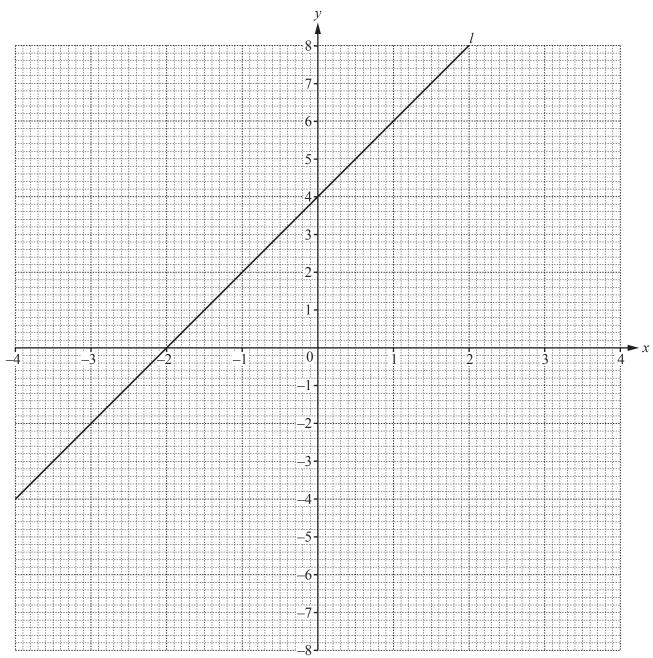
.....[3]

(iii) shape D.

Answer(a)(iii)

.....[2]

**(b)** On the grid, draw the reflection of shape A in the line x = 5.



(a) Write down the equation of the line l in the form y = mx + c.

 $Answer(a) y = \dots [3]$ 

**(b)** Complete the table of values for  $y = \frac{2}{x}$ .

X	-4	-3	-2	-1	-0.5	-0.25	0.25	0.5	1	2	3	4
У		-0.7			-4			4			0.7	

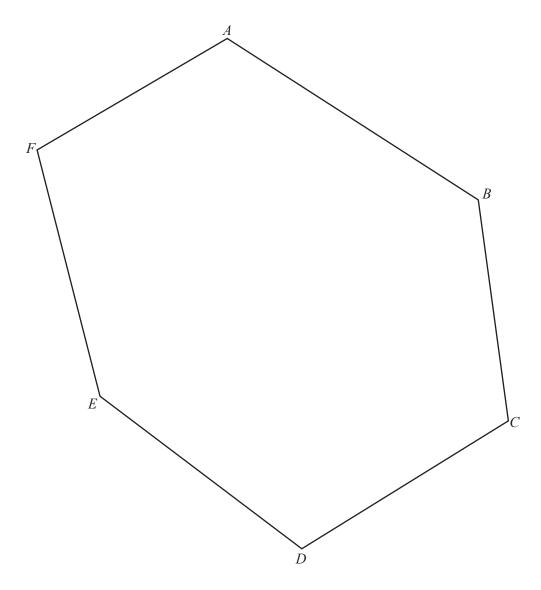
[3]

(c) On the grid, draw the graph of  $y = \frac{2}{x}$  for  $-4 \le x \le -0.25$  and  $0.25 \le x \le 4$ .

[4]

[2]

**10** 



- (a) Complete this part of the question using a straight edge and compasses only. Show all your construction arcs.
  - (i) Construct the perpendicular bisector of AB.
  - (ii) Construct the locus of points that are equidistant from FA and FE. [2]
- (b) Complete this part of the question using a ruler and compasses only.

Shade the region inside the shape that is

• more than 5 cm from D

and

less than 4 cm from C. [3]

## **BLANK PAGE**

Permission to reproduce items where third-party owned material protected by copyright is included has been sought and cleared where possible. Every reasonable effort has been made by the publisher (UCLES) to trace copyright holders, but if any items requiring clearance have unwittingly been included, the publisher will be pleased to make amends at the earliest possible opportunity.

To avoid the issue of disclosure of answer-related information to candidates, all copyright acknowledgements are reproduced online in the Cambridge International Examinations Copyright Acknowledgements Booklet. This is produced for each series of examinations and is freely available to download at www.cie.org.uk after the live examination series.

Cambridge International Examinations is part of the Cambridge Assessment Group. Cambridge Assessment is the brand name of University of Cambridge Local Examinations Syndicate (UCLES), which is itself a department of the University of Cambridge.