



UNIVERSITY OF CAMBRIDGE INTERNATIONAL EXAMINATIONS International General Certificate of Secondary Education

CANDIDATE NAME								
CENTRE NUMBER					CANDID NUMBER			

0580/33 **MATHEMATICS**

Paper 3 (Core) May/June 2012

2 hours

Candidates answer on the Question Paper.

Additional Materials: Electronic calculator

Geometrical instruments Mathematical tables (optional) Tracing paper (optional)

READ THESE INSTRUCTIONS FIRST

Write your Centre number, candidate number and name on all the work you hand in.

Write in dark blue or black pen.

You may use a pencil for any diagrams or graphs.

Do not use staples, paper clips, highlighters, glue or correction fluid.

DO NOT WRITE IN ANY BARCODES.

Answer all questions.

If working is needed for any question it must be shown below that question.

Electronic calculators should be used.

If the degree of accuracy is not specified in the question, and if the answer is not exact, give the answer to three significant figures. Give answers in degrees to one decimal place.

For π , use either your calculator value or 3.142.

At the end of the examination, fasten all your work securely together.

The number of marks is given in brackets [] at the end of each question or part question.

The total of the marks for this paper is 104.

(a) The minimum temperatures at Beijing Airport, for five days, are given in this table. 1

	Monday	Tuesday	Wednesday	Thursday	Friday
)	-3	5	-1	2	-4

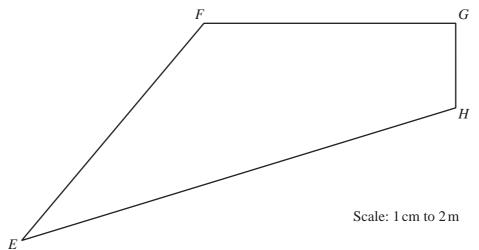
Day		Monday	Tuesday	Wednesday	Thursday	Friday			
Temperatu	ıre (°C)	-3	5	-1	2	-4			
(i) Write	e down the	lowest tempera	ature.						
(ii) Write	e these tem	nperatures in ord	der, starting wi			°C [1			
		ver(a)(ii)							
(iii) What	(iii) What is the difference between the temperatures on Monday and Tuesday?								
Answer(a)(iii) °C [1									
b) The table shows part of the timetable for flights from Beijing to Hong Kong.									
		Beijing	0745	08 00	0930				
		Hong Kong	1120	1140	13 05				
(i) At wh	hat time do	oes the first plan	ne after midday	y arrive in Hon	g Kong?				
				Answer(b)(i)		[1			
(ii) How	long, in ho	ours and minute	es, does the 07	45 flight from	Beijing to Hon	g Kong take?			
		Ans	swer(b)(ii)		h	min [1]			
e) A plane tra	avels 1708	3km in 3.5 hour	S.						
Work out to Give the u		ge speed of the pur answer.	blane.						
				Answer(c)		[2			

© UCLES 2012 0580/33/M/J/12

2	(a)	Fine	d all the factors of 28.		For Examiner Use				
			Answer(a)	[2]					
	(b)	Wri	ite down a multiple of 8 that is greater than 20.						
			Answer(b)	[1]					
	(c)	Wo	ork out 18 ³ .						
			Answer(c)	[1]					
	(d)	p ar	q are prime numbers.						
			$p^3 \times q^2 = 200$						
		Fine	d the values of p and q .						
			$Answer(d) p = \dots$						
			q =	[2]					
	(e)	A town has two bus companies. Buses from Western Travel stop at the Town Hall every 8 minutes. Buses from Eastern Travel stop at the Town Hall every 14 minutes.							
		(i) Write down the lowest common multiple of 8 and 14.							
			Answer(e)(i)	[2]					
		(ii)	A bus from each company stops at the Town Hall at 0800.						
			When is the next time that a bus from each company stop together at the Town Hall?						
			<i>Answer(e)</i> (ii)	[1]					
		(iii)	The cost of an adult ticket on Western Travel is \$a and the cost of a child's ticket is \$a One day 84 adult tickets and 36 child tickets are sold.	<i>c</i> .					
			Write an expression, in terms of a and c , for the total cost of these tickets.						
			Answer(e)(iii) \$	[2]					

3 Here is a scale drawing of a shop floor, *EFGH*. The scale is 1 centimetre represents 2 metres.





(a	1)	What is t	the mathe	ematical	name	of the	shape	EFG	H

Answer(a) [1]

(b) What type of angle is angle *EFG*?

Answer(b) [1]

(c) Find the actual length, in metres, of the side EH.

Answer(c) m [2]

(d) Measure angle *FEH*.

Answer(d) Angle FEH = [1]

(e) Complete this part using ruler and compasses only. All construction arcs must be clearly shown.

A table is placed

• nearer to E than to H

and

• less than 14 m from H.

By constructing two loci on the scale drawing, find and label the region R, where the table is placed. [5]

(f) The shop sells shoes which are packed in boxes. Each box is a cuboid 33.2 cm long, 16.8 cm wide and 11 cm high.

Calculate the volume of one of these shoe boxes.

Answer(f) cm³ [2]

© UCLES 2012 0580/33/M/J/12

4	(a)	In a café the price of an adult's meal is \$24 and the price of a child's meal is \$16. A 12% service charge is added to the costs of the meals.
		Calculate the total cost of meals for 2 adults and 3 children.
		<i>Answer(a)</i> \$[3]
	(b)	On a Saturday night the adult meal price of \$24 is increased by 20%.
		Calculate the increased price of this meal.
		Answer(b) \$ [2]
	(c)	The price of a large cup of coffee increases from \$3.00 to \$3.42.
		Calculate the percentage increase in the price.
		Answer(c)


5 (a) Draw all the lines of symmetry on this rectangle.



For Examiner's Use

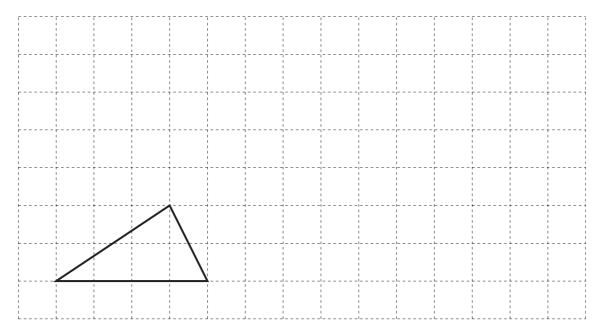
[2]

(b) Shade **one** square so that the shaded shape has rotational symmetry of order 2.



[1]

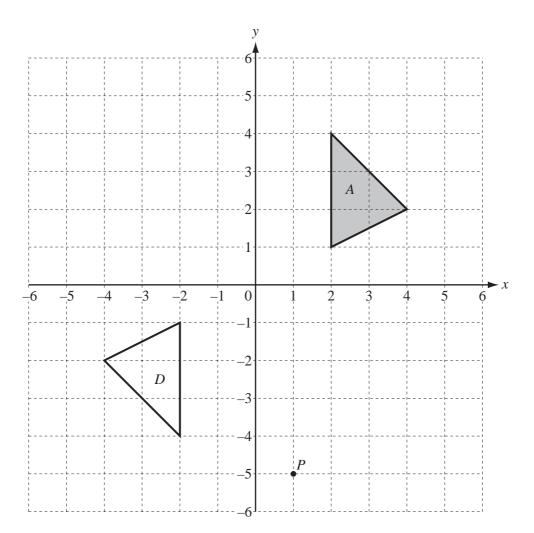
(c) On the grid below, draw an enlargement of the triangle with a scale factor of 2.



[2]

© UCLES 2012 0580/33/M/J/12

(d)



(i) Write down the co-ordinates of the point P.

Answer(d)(i) (_____ , ____) [1]

(ii) Reflect triangle A in the y-axis. Label the image B.

[1]

(iii) Translate triangle A by the vector $\begin{pmatrix} 1 \\ -3 \end{pmatrix}$. Label the image C. [2]

(iv) Describe the **single** transformation that maps triangle A onto triangle D.

Answer(d)(iv) [3]

6		nes and Wei have a car. Th year James drives 3 600 km and Wei drives 4 800 km	m.			
	(a)	Write 3600:4800 as a ratio in its simplest form.				
		Answe	er(a)		: : <u></u>	[1]
	(b)	A garage charges \$420 to service the car. James and Wei share the \$420 in the ratio James:	Wei =	2:3.		
		Find the amount that James pays.				
			Answ	ver(b) \$		[2]
	(c)	On a 268 km journey the car uses 22.8 litres of fuel.				
		By writing these numbers to 1 significant figure, es using one litre of fuel. Show all your working.	timat	e the dis	tance travelled	
			Ans	wer(c)	km	[2]
	(d)	On another journey the car uses 46.3 litres of fuel. Fuel costs \$1.48 per litre.				
		Work out the cost of the fuel for this journey.				
			Ans	wer(d) \$	S	[2]

© UCLES 2012 0580/33/M/J/12

(e) The table shows some information about the car.

Fuel tank capacity	64 litres (to the nearest litre)
Width	1810 mm (to 3 significant figures)

For Examiner's Use

(i) Write down the upper bound of the fuel tank capacity.

Answer(e)(i)	litres	[1]

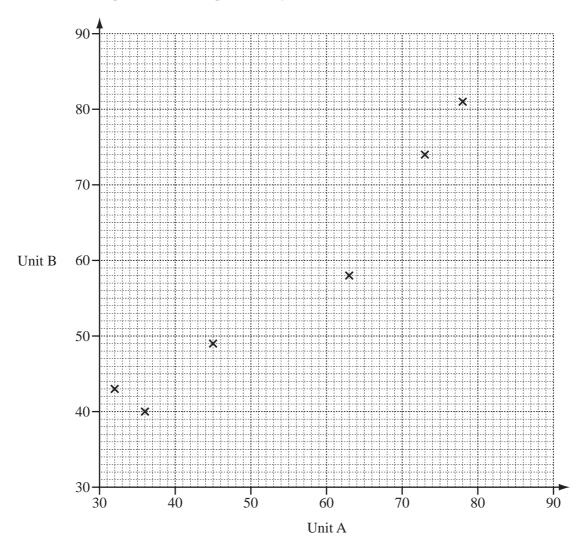
(ii) Write down the minimum width of the car.

Answer(e)(ii) mm [1]

7 The table shows the marks for ten students in their Chemistry papers for Unit A and Unit B.

Unit A	32	78	45	63	36	73	58	41	68	54
Unit B	43	81	49	58	40	74	60	50	72	59

(a) On the grid, complete the scatter diagram for these results. The first six points have been plotted for you.



[2]

(b) What type of correlation does the scatter diagram show?

Answer(b) [1]

© UCLES 2012 0580/33/M/J/12

For Examiner's Use

(c) (i)	Calculate the mean of the marks for Unit A.	For Examiner's Use
(ii)	$\label{eq:answer} \textit{Answer}(c)(i)$ Work out the range of the marks for Unit A.	[2]
(iii)	$\label{eq:answer} \textit{Answer}(c)(ii)$ The mean for Unit B is 58.6.	[1]
	Which unit did the students find more difficult? Give a reason for your answer.	
	Answer(c)(iii) Unit because	[1]
(d) (i) (ii)		[1]
	Use your line of best fit to estimate her score on Unit B.	
(e) Fin	Answer(d)(ii)	[1]
	Answer(e)	[1]

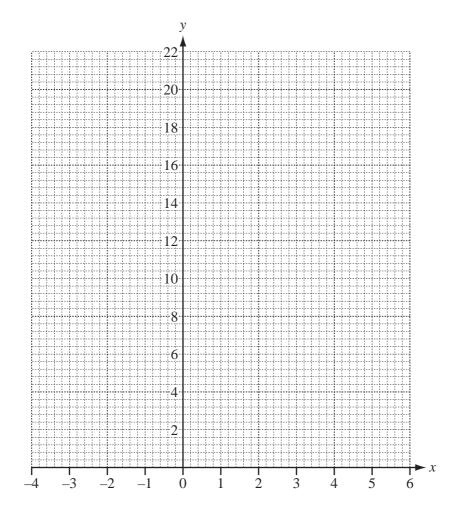
(a) Complete the table of values for $y = x^2 - 2x + 5$. 8

х	-3	-2	-1	0	1	2	3	4	5
у	20		8				8		20

For Examiner's Use

[3]

(b) On the grid, draw the graph of $y = x^2 - 2x + 5$ for $-3 \le x \le 5$.



[4]

(c) (i) On the grid, draw the line of symmetry of the graph.

[1]

Write down the equation of the line of symmetry.

Answer(c)(ii)

[1]

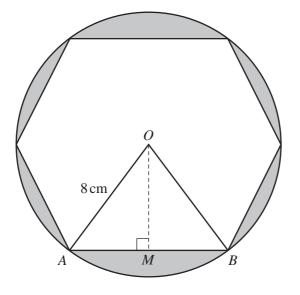
© UCLES 2012

(d)	(i)	On the grid, draw the line $y = 12$.	1]			
	(ii)	Use your graph to solve the equation $x^2 - 2x + 5 = 12$.				
		Answer(d)(ii) x =	2]			
(e) The equation of a straight line is $y = 6 - 3x$.						
	(i)	Write down the gradient of this line.				
		<i>Answer(e)</i> (i)[1]			
	(ii) Write down the co-ordinates of the point where this line crosses the y-axis.					
		Answer(e)(ii) (,) [1]			
(iii) Write down the equation of a line parallel to $y = 6 - 3x$.						
(iii) while down the equation of a fine parametro $y = 0 = 3x$.						
		Answer(e)(iii)[1]			
(f) Simplify $3(2x+1) - 2(6-3x)$.						
			0.7			
		Answer(f)[2]			

9 The diagram shows a regular hexagon inside a circle, centre *O* and radius 8 cm. Each vertex of the hexagon is on the circumference of the circle.

A and B are two vertices of the hexagon and M is the midpoint of AB.

For Examiner's Use



- (a) Calculate
 - (i) angle AOB,

$$Answer(a)(i) Angle AOB =$$
 [1]

NOT TO SCALE

(ii) angle AOM.

$$Answer(a)(ii) Angle AOM = [1]$$

(b) Write down the length *AB*.

(c) Show that the length of OM = 6.93 cm, correct to 3 significant figures.

Answer(c)

[2]

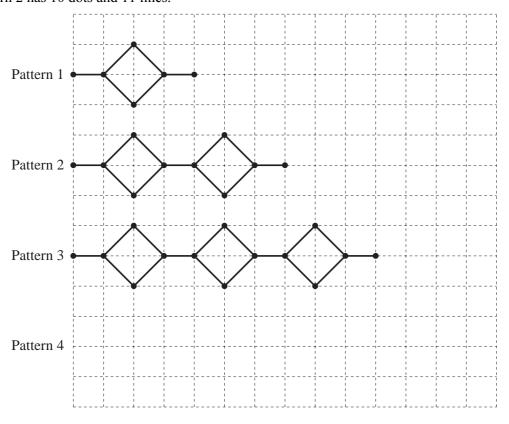
(d)	Calculate the area of triangle AOB.				For Examiner's Use
(e)	Calculate the shaded area.	Answer(d)	 cm ²	[2]	
``					
		Answer(e)	 cm ²	[4]	

Question 10 is printed on the next page.

10 The Patterns shown below form a sequence.

Pattern 1 has 6 dots and 6 lines. Pattern 2 has 10 dots and 11 lines.





(a) On the grid, draw Pattern 4.

[1]

(b) (i) Find the number of dots in Pattern 5.

Answer(b)(i)	[17
Answerthitti	111

(ii) Explain how you worked out your answer in part (b)(i).

$$Answer(b)$$
(ii) [1]

(c) Write down an expression, in terms of n, for the number of dots in Pattern n.

$$Answer(c) [2]$$

(d) The number of dots in Pattern n is 62.

Find *n*.

$$Answer(d) n = [2]$$

Permission to reproduce items where third-party owned material protected by copyright is included has been sought and cleared where possible. Every reasonable effort has been made by the publisher (UCLES) to trace copyright holders, but if any items requiring clearance have unwittingly been included, the publisher will be pleased to make amends at the earliest possible opportunity.

University of Cambridge International Examinations is part of the Cambridge Assessment Group. Cambridge Assessment is the brand name of University of Cambridge Local Examinations Syndicate (UCLES), which is itself a department of the University of Cambridge.