



UNIVERSITY OF CAMBRIDGE INTERNATIONAL EXAMINATIONS International General Certificate of Secondary Education

CANDIDATE NAME					
CENTRE NUMBER		CANDIDA NUMBER	TE		

BIOLOGY 0610/22

Paper 2 Core October/November 2013

1 hour 15 minutes

Candidates answer on the Question Paper.

No Additional Materials are required.

READ THESE INSTRUCTIONS FIRST

Write your Centre number, candidate number and name on all the work you hand in.

Write in dark blue or black pen.

You may use a pencil for any diagrams or graphs.

Do not use staples, paper clips, highlighters, glue or correction fluid.

DO **NOT** WRITE IN ANY BARCODES.

Answer all questions.

Electronic calculators may be used.

You may lose marks if you do not show your working or if you do not use appropriate units.

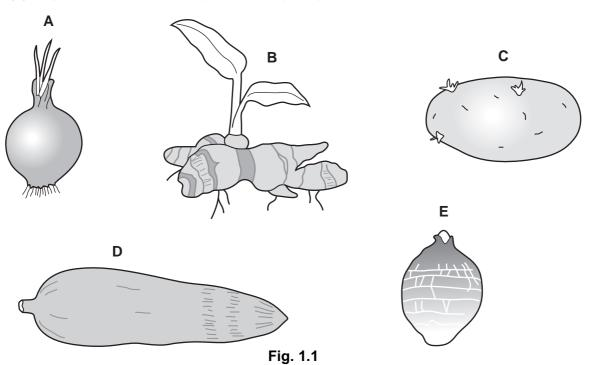
At the end of the examination, fasten all your work securely together.

The number of marks is given in brackets [] at the end of each question or part question.



_				
1	(a)	Def	ine the term <i>photosynthesis</i> .	For
				Examiner's Use
			[3]	
		_		
	(b)	Sor	ne plants store starch in underground storage organs.	
		(i)	Explain how starch in a leaf is transported to an underground storage organ.	
		(1)	Explain now starting a lear is transported to an underground storage organ.	
			[2]	
		(ii)	Suggest one advantage to the plant of storing starch in an underground storage	
			organ.	
			[1]	

(c) Fig. 1.1 shows the underground storage organs of five plants.



Use the key to identify which storage organ, shown in Fig. 1.1, is produced by which plant.

Write the letter of each storage organ on the correct line in the key.

Key

	name of plant	
1 (a) Approximately round	go to 2	
(b) Longer than it is wide	go to 3	
2 (a) Has a ring of roots at the base	Allium	
(b) No ring of roots	Colocasia	
3 (a) Has shoots or leaves	go to 4	
(b) No shoots or leaves	Cassava	
4 (a) Branched	Zingiber	
(b) Not branched	Solanum	

[4]

[Total: 10]

4

BLANK PAGE

2 Fig. 2.1 shows an external view of a human heart seen from the front.



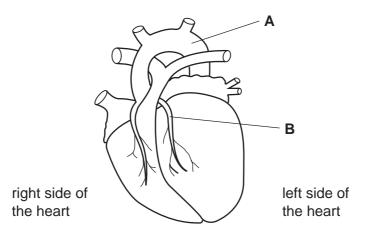


Fig. 2.1

(a) (i)	Name blood vessel A .	
			[1]
(i	ii)	Blood vessel B supplies blood to the muscle of the heart wall.	
		Name blood vessel B .	
			[1]
(ii	ii)	State what happens if blood vessel B becomes blocked.	
			[1]
(i)	v)	Describe and explain how the structure of the left ventricle differs from structure of the right ventricle.	the
			[2]

(b)	Exercise affects pulse rate.	For
	Describe how you would measure a person's pulse rate.	Examiner's Use
	[2]	
	[Total: 7]	

3 Fig. 3.1 shows the relative growth of the brain, reproductive organs and the whole body.

size as

of adult size/% For Examiner's Use

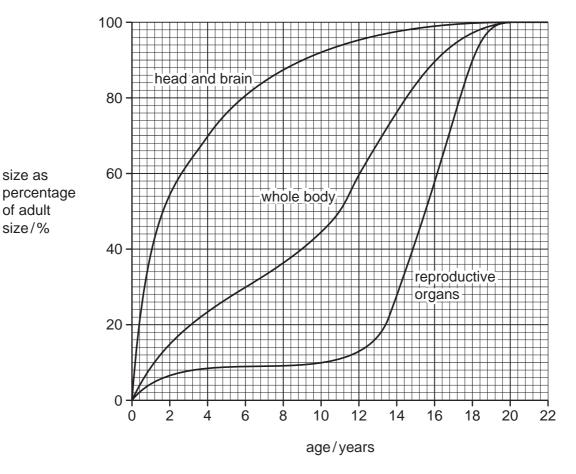


Fig. 3.1

(a)	(i)	State the age at which the whole body has made 50% of its total growth.	
			[1]
	(ii)	Suggest why the growth of the brain is so rapid in the early years of life.	
			[1]
	(iii)	Between which two ages does the rapid increase in the size of the reproducti organs occur?	ve
			[1

(b)	Name the hormone which controls the start of puberty in:				
	(i)	males;			
			[1]		
	(ii)	females.			
			[1]		
	(iii)	Reproductive organs are affected by an increase of the male sex hormone.			
		Name two other structures affected by this increase.			
		1			
		2	[2]		
(c)	Sor	me athletes use the male sex hormone as a drug.			
	The	ey inject this hormone.			
	The	e use of such drugs is banned in athletics.			
		ggest two ways that the male sex hormone could improve the performance of lete.	an		
	1				
			••••		
	2				
			[2]		
		[Total:	9]		

4 Fig. 4.1 is a section through the fruit of a pea plant showing some of its seeds.

For Examiner's Use

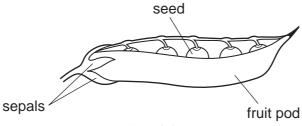
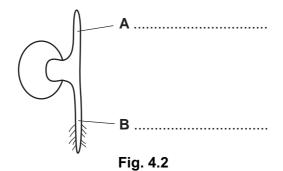


Fig. 4.1

a)	the cells of the embryo in the seeds.
	[3]

(b) (i) Fig. 4.2 shows a pea seedling after germination has begun.



Name the structures labelled A and B.

Write your answers on Fig. 4.2.

[2]

(ii) State three external conditions that are always required for germination.

1	
2	
2	[2]

(c)	Define the terms growth and development.
	growth
	development
	[3]
	[Total: 11]

[1]

5 Fig. 5.1 shows a section through the human eye.

(ii)

(iii)

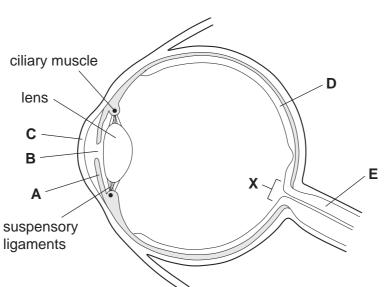


Fig. 5.1

(a)	(i)	Name the structures labelled A	, B	, C and D ,	shown	in Fig.	5.1.
-----	-----	--------------------------------	------------	---------------------------	-------	---------	------

Α		
В		
С		
D		[4]
Stat	te the function of structure E.	
		[1]
Giv	e one reason why area X is called the blind spot.	

(b)	A girl looks at a distant tree and then looks at a small plant very close to her.			
	Describe the changes that take place in the ciliary muscles, the suspensory ligaments and the lens to allow the girl to focus on the small plant.	Examiner's Use		
	ciliary muscles			
	suspensory ligaments			
	lens			
	[3]			
	[Total: 9]			

6 Fig. 6.1 shows a section through human skin.

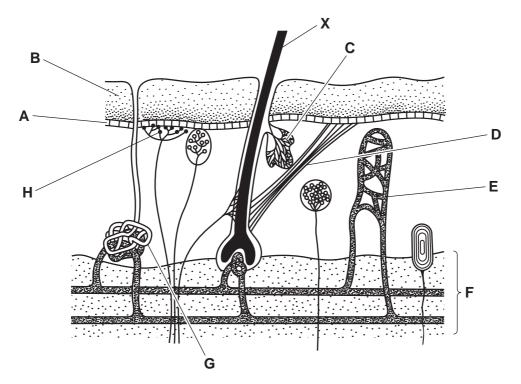


Fig. 6.1

(a) In Table 6.1, write the letter from Fig. 6.1 which labels the structure that carries out each of the functions.

One has been completed for you.

Table 6.1

function	letter
helps to prevent dehydration of the body	В
detects changes in the external temperature	
dilates when body temperature rises	
prevents most heat loss from the body	
produces a fluid to help the body lose heat	

[4]

(b) Name the structure labelled X on Fig. 6.1.

X _____[1]

[Total: 5]

For Examiner's Use

7	(a) Exp	plain what is shown by a food web.	
		. 7.1 shows part of the food web in the arctic tundra.	 2]
[caribo	arctic wolf brown bear arctic fox snowy owl ou musk ox pika lemming arctic hare	
		Fig. 7.1	
	(i)	Name one organism, shown in Fig. 7.1, that feeds on both animals and plants.	1]
	(ii)	The arctic wolf is sometimes described as a top carnivore.	
		Define the term <i>carnivore</i> .	
		[1	1]

	(iii)	Suggest why top carnivores, such as the arctic wolf, are usually only present in very small numbers in an area.	For Examiner's Use
		[2]	
(c)		number of lemmings in an area undergoes a rapid decrease every few years.	
	Explain how a decrease in lemmings may affect the number of arctic foxes and arct hares.		
	(i)	arctic foxes	
	(ii)	arctic hares	
		[3]	
		[Total: 9]	

8 Table 8.1 shows the effect of the use of nitrate fertilisers on the yield of a crop.

For Examiner's Use

(a) Plot the data from Table 8.1 as a line graph using the axes provided on Fig. 8.1.

nitrate fertiliser added/kg per ha

Fig. 8.1

[4]

© UCLES 2013 0610/22/O/N13

yield of crop/ tonnes per ha

Table 8.1

nitrate fertiliser added / kg per ha	yield of crop / tonnes per ha
0	3.0
50	4.8
100	7.0
150	8.6
200	8.2

(b)	(i)	Calculate by how much the crop yield increased when 50kg per ha of nitrate fertiliser was added.
		tonnes per ha [1]
	(ii)	Use your graph to determine how much nitrate fertiliser must be added to double the unfertilised crop yield.
		kg per ha [1]
	(iii)	Some farmers add more than 150 kg per ha of nitrate fertiliser.
		Suggest two reasons why this is not a good idea.
		1
		2
		[2]
	(iv)	A farmer has only 100 kg of nitrate fertiliser available, but 2 ha of land.
	(iv)	
	(iv)	A farmer has only 100 kg of nitrate fertiliser available, but 2 ha of land. He has to decide whether to put all of the fertiliser on one field of 1 ha or to spread
	(iv)	A farmer has only 100 kg of nitrate fertiliser available, but 2 ha of land. He has to decide whether to put all of the fertiliser on one field of 1 ha or to spread it evenly over both fields of 1 ha each. Use the data in Table 8.1 to calculate which decision would give the farmer the
	(iv)	A farmer has only 100 kg of nitrate fertiliser available, but 2 ha of land. He has to decide whether to put all of the fertiliser on one field of 1 ha or to spread it evenly over both fields of 1 ha each. Use the data in Table 8.1 to calculate which decision would give the farmer the highest yield, in total.
	(iv)	A farmer has only 100 kg of nitrate fertiliser available, but 2 ha of land. He has to decide whether to put all of the fertiliser on one field of 1 ha or to spread it evenly over both fields of 1 ha each. Use the data in Table 8.1 to calculate which decision would give the farmer the highest yield, in total. calculation

	(c)	Exp	plain why the yield of a crop can be increased by adding nitrate fertilisers.
			[3]
			[Total: 13]
9		en a grou	mass of still air becomes trapped over a city, pollutants build up in the air next to and.
	(a)	(i)	Name two chemical pollutants that might build up over a busy city centre.
			1
			2 [2]
		(ii)	Vehicles such as cars burn fossil fuels.
			Explain why vehicles may be banned from the city if pollution becomes severe.
			[3]

If air pollution is very severe, warnings may be given not to take young babies into the city centre and for any people with heart and respiratory problems to stay inside.	E
Suggest two reasons for this advice.	
1	
2	
[2]	
[Total: 7]	
	Suggest two reasons for this advice. 1 2 [2]

20

BLANK PAGE

Permission to reproduce items where third-party owned material protected by copyright is included has been sought and cleared where possible. Every reasonable effort has been made by the publisher (UCLES) to trace copyright holders, but if any items requiring clearance have unwittingly been included, the publisher will be pleased to make amends at the earliest possible opportunity.

University of Cambridge International Examinations is part of the Cambridge Assessment Group. Cambridge Assessment is the brand name of University of Cambridge Local Examinations Syndicate (UCLES), which is itself a department of the University of Cambridge.