Surname	Centre Number	Candidate Number
Other Names		0



GCSE

3420UB0-1



WEDNESDAY, 22 MAY 2019 – AFTERNOON

PHYSICS – Unit 2: Forces, Space and Radioactivity

HIGHER TIER

1 hour 45 minutes

For Examiner's use only							
Question	Maximum Mark	Mark Awarded					
1.	13						
2.	7						
3.	6						
4.	15						
5.	12						
6.	14						
7.	13						
Total	80						

ADDITIONAL MATERIALS

In addition to this paper you will require a calculator and a ruler.

INSTRUCTIONS TO CANDIDATES

Use black ink or black ball-point pen. Do not use gel pen. Do not use correction fluid.

Write your name, centre number and candidate number in the spaces at the top of this page.

Answer all questions.

Write your answers in the spaces provided in this booklet. If you run out of space use the additional page at the back of the booklet.

INFORMATION FOR CANDIDATES

The number of marks is given in brackets at the end of each question or part-question.

The assessment of the quality of extended response (QER) will take place in question ${\bf 3}$.



Equations

$speed = \frac{distance}{time}$	
acceleration [or deceleration] = $\frac{\text{change in velocity}}{\text{time}}$	$a = \frac{\Delta v}{t}$
acceleration = gradient of a velocity-time graph	
distance travelled = area under a velocity-time graph	
resultant force = mass × acceleration	F = ma
weight = mass × gravitational field strength	W = mg
work = force × distance	W = Fd
$kinetic energy = \frac{mass \times velocity^2}{2}$	$KE = \frac{1}{2}mv^2$
change in potential = mass × gravitational × change energy field strength in height	PE = mgh
force = spring constant × extension	F = kx
work done in stretching = area under a force-extension graph	$W = \frac{1}{2}Fx$
momentum = mass × velocity	p = mv
force = $\frac{\text{change in momentum}}{\text{time}}$	$F = \frac{\Delta p}{t}$
u = initial velocity $v = final velocity$ $t = time$ $a = acceleration$ $x = displacement$	$v = u + at$ $x = \frac{u + v}{2}t$ $x = ut + \frac{1}{2}at^{2}$ $v^{2} = u^{2} + 2ax$
moment = force × distance	M = Fd

SI multipliers

Prefix	Multiplier
р	1 × 10 ⁻¹²
n	1 × 10 ⁻⁹
μ	1 × 10 ⁻⁶
m	1 × 10 ⁻³

Prefix	Multiplier
k	1 × 10 ³
M	1 × 10 ⁶
G	1 × 10 ⁹
Т	1 × 10 ¹²



BLANK PAGE

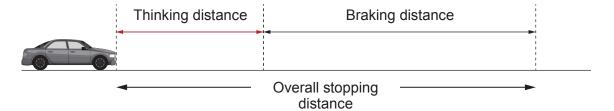
PLEASE DO NOT WRITE ON THIS PAGE

(3420UB0-1)



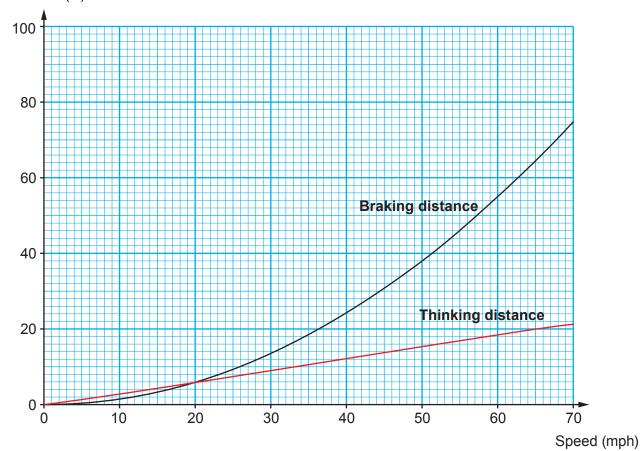
Answer all questions.

- 1. The overall stopping distance of a car is made up of two parts:
 - the distance that the car travels when the driver is reacting (thinking distance)
 - the distance that the car travels after the brakes have been applied (braking distance).



The graph below shows how the thinking distance and braking distance depend on the speed of a vehicle under good conditions.

Distance (m)



The table below shows the conversion from mph into m/s.

Speed (mph)	20	40	60	70
Speed (m/s)	9	18	27	31



٠			•	•		٠			•	•			٠	•				
•	•	•	•	•	•	•	•	•	•	•	•	•	•	•	•			
																l		

[2]

(a) (i) It is suggested that both thinking distance and braking distance are directly proportional to speed. Explain whether this suggestion is true.

(ii) Use information on page 4 and the equation:

time =
$$\frac{\text{distance}}{\text{speed}}$$

to calculate the **thinking** time of the driver when travelling at 40 mph.

Thinking time =s

(iii) Use the information on the graph to complete the table below.

[2]

[3]

Speed (mph)	0	20	30	40	60	70
Overall stopping distance (m)						

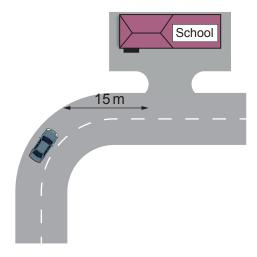
(iv) Use the data in the table to **plot** the points on the grid opposite **and draw a line** to show how the overall stopping distance depends on speed. [3]

05

© WJEC CBAC Ltd. (3420UB0-1)

(b) The speed limit along a road outside a school in Cardiff was 30 mph. The council decided to reduce this to 20 mph in 2017.

The entrance to the school is situated 15 m after a bend in the road.



Explain how the change in speed limit affects the chance of children getting knocked down as they cross the road outside the school entrance. Use data to support your answer. [3]

13



Radiotherapy is used to treat cancer. Three types of radiotherapy are described below. Brachytherapy is a type of internal radiotherapy. It involves putting a sealed radiation source inside the cancerous growth. The radioisotope used emits low energy gamma rays. An isotope of iodine (iodine-125) can be used to treat prostate cancer. Unsealed source radiotherapy also uses radioactive substances to treat cancer. These are introduced into the body by injection or ingestion. Iodine-131 is injected into a patient to treat thyroid cancer. External radiotherapy is different from the methods described above. It is given as a series of short, daily treatments in the radiotherapy department using high energy gamma rays. Information about some isotopes of iodine is given below. Iodine-123 has a half-life of 13 hours and emits gamma. Iodine-125 has a half-life of 59 days and emits gamma. Iodine-128 has a half-life of 59 days and emits beta. Iodine-129 has a half-life of 15 000 000 years and emits beta and gamma. Iodine-131 has a half-life of 8 days and emits beta and gamma. Iodine-131 has a half-life of 8 days and emits beta and gamma. (a) Explain why iodine-123 is unsuitable to treat prostate cancer. [2]
inside the cancerous growth. The radioisotope used emits low energy gamma rays. An isotope of lodine (lodine-125) can be used to treat prostate cancer. Unsealed source radiotherapy also uses radioactive substances to treat cancer. These are introduced into the body by injection or ingestion. Iodine-131 is injected into a patient to treat thyroid cancer. External radiotherapy is different from the methods described above. It is given as a series of short, daily treatments in the radiotherapy department using high energy gamma rays. Information about some isotopes of iodine is given below. Iodine-123 has a half-life of 13 hours and emits gamma. Iodine-125 has a half-life of 59 days and emits gamma. Iodine-128 has a half-life of 25 minutes and emits beta. Iodine-129 has a half-life of 15 000 000 years and emits beta and gamma. Iodine-131 has a half-life of 8 days and emits beta and gamma. (a) Explain why iodine-123 is unsuitable to treat prostate cancer. [2] (b) Explain why iodine-131 is more suitable to treat thyroid cancer than iodine-128. [2]
introduced into the body by injection or ingestion. Iodine-131 is injected into a patient to treat thyroid cancer. External radiotherapy is different from the methods described above. It is given as a series of short, daily treatments in the radiotherapy department using high energy gamma rays. Information about some isotopes of iodine is given below. Iodine-123 has a half-life of 13 hours and emits gamma. Iodine-125 has a half-life of 59 days and emits gamma. Iodine-128 has a half-life of 25 minutes and emits beta. Iodine-129 has a half-life of 15 000 000 years and emits beta and gamma. Iodine-131 has a half-life of 8 days and emits beta and gamma. (a) Explain why iodine-123 is unsuitable to treat prostate cancer. [2] (b) Explain why iodine-131 is more suitable to treat thyroid cancer than iodine-128. [2]
short, daily treatments in the radiotherapy department using high energy gamma rays. Information about some isotopes of iodine is given below. Iodine-123 has a half-life of 13 hours and emits gamma. Iodine-125 has a half-life of 59 days and emits gamma. Iodine-128 has a half-life of 25 minutes and emits beta. Iodine-129 has a half-life of 15 000 000 years and emits beta and gamma. Iodine-131 has a half-life of 8 days and emits beta and gamma. (a) Explain why iodine-123 is unsuitable to treat prostate cancer. [2] (b) Explain why iodine-131 is more suitable to treat thyroid cancer than iodine-128. [2]
lodine-123 has a half-life of 13 hours and emits gamma. lodine-125 has a half-life of 59 days and emits gamma. lodine-128 has a half-life of 25 minutes and emits beta. lodine-129 has a half-life of 15 000 000 years and emits beta and gamma. lodine-131 has a half-life of 8 days and emits beta and gamma. (a) Explain why iodine-123 is unsuitable to treat prostate cancer. [2] (b) Explain why iodine-131 is more suitable to treat thyroid cancer than iodine-128. [2]
lodine-125 has a half-life of 59 days and emits gamma. lodine-128 has a half-life of 25 minutes and emits beta. lodine-129 has a half-life of 15 000 000 years and emits beta and gamma. lodine-131 has a half-life of 8 days and emits beta and gamma. (a) Explain why iodine-123 is unsuitable to treat prostate cancer. [2] (b) Explain why iodine-131 is more suitable to treat thyroid cancer than iodine-128. [2]
lodine-128 has a half-life of 25 minutes and emits beta. lodine-129 has a half-life of 15 000 000 years and emits beta and gamma. lodine-131 has a half-life of 8 days and emits beta and gamma. (a) Explain why iodine-123 is unsuitable to treat prostate cancer. [2] (b) Explain why iodine-131 is more suitable to treat thyroid cancer than iodine-128. [2]
lodine-129 has a half-life of 15 000 000 years and emits beta and gamma. lodine-131 has a half-life of 8 days and emits beta and gamma. (a) Explain why iodine-123 is unsuitable to treat prostate cancer. [2] (b) Explain why iodine-131 is more suitable to treat thyroid cancer than iodine-128. [2]
lodine-131 has a half-life of 8 days and emits beta and gamma. (a) Explain why iodine-123 is unsuitable to treat prostate cancer. [2] (b) Explain why iodine-131 is more suitable to treat thyroid cancer than iodine-128. [2]
(b) Explain why iodine-131 is more suitable to treat thyroid cancer than iodine-128. [2]
(b) Explain why iodine-131 is more suitable to treat thyroid cancer than iodine-128. [2]
(c) Patients are told that, after treatment with iodine-131, small amounts of radiation from their body may trigger radiation monitors until the activity has dropped to one thousandth $\left(\frac{1}{1000}\right)$ of its initial value. The patients are told this will occur 80 days after treatment. Explain with the aid of a calculation whether 80 days is long enough. [3]

7

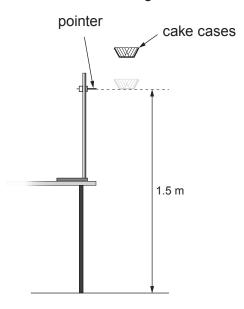




© WJEC CBAC Ltd.

(3420UB0-1)

4. A group of students investigate how the terminal speed of falling paper cake cases depends on their mass. They use the apparatus shown in the diagram below.



The cake cases are dropped from at least 20 cm above the pointer. This allows them to reach a terminal speed by the time they reach the pointer. The time taken for the cases to fall the distance of 1.5 m between the pointer and the floor is measured.

The students are given a blank table to record their results. This is shown below.

Number of cake cases	Mass of cake	Time taken for paper case cases to fall (s)							
	cases (g)	Trial 1	Trial 2	Trial 3	Trial 4	Trial 5	Mean	speed (m/s)	
1									
2									
3									
4									
5									

(a)	(i)	The same cake cases are used throughout the experiment. State the other controvariables in the experiment.	olled [1]
	************		••••••



© WJEC CBAC Ltd. (3420UB0-1)

(ii) Describe how the experiment could be extended to check that the cases are falling with a terminal speed over the 1.5 m shown. [2]	results collected is affected if the cases used each time are weighed rather than calculated by using the mean mass of a case. [2] (b) (i) Explain, in terms of forces, how the cake cases reach a terminal speed. [2] (ii) Describe how the experiment could be extended to check that the cases are falling with a terminal speed over the 1.5 m shown. [2]		(ii) 	Explain the advantage of 5 trial timings for each number of cases. [2]
(ii) Describe how the experiment could be extended to check that the cases are falling with a terminal speed over the 1.5 m shown. [2]	(ii) Describe how the experiment could be extended to check that the cases are falling with a terminal speed over the 1.5 m shown. [2]		(iii)	results collected is affected if the cases used each time are weighed rather than
with a terminal speed over the 1.5 m shown. [2]	with a terminal speed over the 1.5 m shown. [2]	(b)	(i)	Explain, in terms of forces, how the cake cases reach a terminal speed. [2]
				with a terminal speed over the 1.5 m shown. [2]



(c)	The cake cases used are supplied in a box containing 250 cases. The combined mass
. ,	of the box and cases is 118g. The mass of the empty box is 18g. The terminal speed of
	4 paper cases is found to be 2.54 m/s.
	The weight of a 1 kg mass on Earth is 10 N.

Use equations from page 2 to calculate:

(i)	the time taken for the 4 paper cases to fall the 1.5 m shown in the diagram on	
.,	page 9.	[2]

 -			
Lime	=		2
111110	_	1	3

[4]

(ii)	the air resistance acting on 4 paper cases when they fall at terminal speed.
	Show your working.

Air	resistance	=	Ν
\neg III	i coiotai icc	—	11

15



5. The Hertzsprung-Russell (H-R) diagram below is a means of displaying the properties of stars and representing their evolutionary paths.

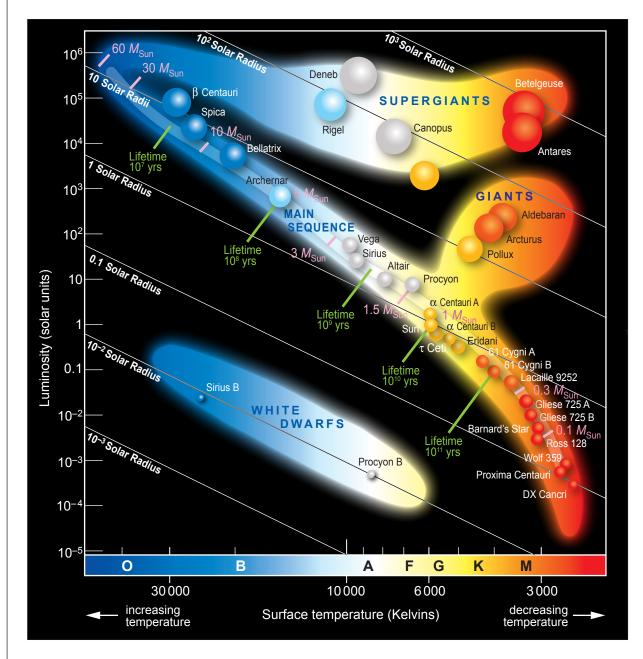




diagram. The lar The lar The rad the rad The ho Centau The red (b) (i) It is claincreas	rger the mass of a margest supergiant is Bedius of a white dwarf in the sun. Softest star is β Centaural ari A is big enough to be divided a star the hotter imed that, as our Sunse in the next stage of Explain whether yourswer.	ain sequence stelgeuse. is approxima ri. become a serit is. leaves the	ce star the lo	onger its lifetim	ne.	ne H-R [3]
The lar The rad the rad The ho	rgest supergiant is Berdius of a white dwarf in the Sun. Softest star is β Centaural A is big enough to be deer a star the hotter the imed that, as our Sunge in the next stage of Explain whether you	itelgeuse. is approximate it is. leaves the	nately 100 tir supergiant.			
The rad the rad The ho	dius of a white dwarf i lius of the Sun. httest star is β Centaur uri A is big enough to l dder a star the hotter imed that, as our Sun se in the next stage of Explain whether you	is approximation is approximately in the second and sec	supergiant.	mes smaller th	nan	
The ho Centau The red (b) (i) It is cla increas its life.	lius of the Sun. Intest star is β Centaur In A is big enough to leader a star the hotter In the next stage of Explain whether you	ri. become a s it is. leaves the	supergiant.	mes smaller th	nan	
Centau The rec (b) (i) It is cla increas its life.	uri A is big enough to lidder a star the hotter imed that, as our Sunse in the next stage of Explain whether you	become a sit is.				
The red (b) (i) It is cla increas its life.	dder a star the hotter imed that, as our Sun se in the next stage of Explain whether you	it is.				
(b) (i) It is cla increas its life.	imed that, as our Sun se in the next stage of Explain whether you	leaves the	main segue			
increas its life.	se in the next stage of Explain whether you		main seque			
			d then decrea	ase as it enter	s the last st	tage of
(ii) Explair main s	n, in terms of named fo	orces, the c	changes our	Sun will under	go as it leav	ves the



(c) Explain how the life cycle of stars contribute	ed to the origin of our Solar System.	[3]



© WJEC CBAC Ltd.

(3420UB0-1)





(a)	Exp	lain how the reactor is designed so that fission is sustained and controlled.	[4
(b)		ammon pair of fission fragments from uranium-235 fission is xenon (Xe) and stron The nuclear equation for the reaction is shown below.	tiu
		${}^{1}_{0}n + {}^{235}_{92}U \rightarrow {}^{140}_{54}Xe + {}^{94}_{38}Sr + \dots$	
	(i)	Complete the equation.	[2
	(ii)	Explain why a nucleus of uranium-235 undergoes fission when it absorbs a neutron.	[2
(c)	with	product of the fission of uranium is strontium-94. Strontium-94 undergoes beta do a half-life of 75s into an isotope of yttrium (Y). Yttrium also undergoes beta do its half-life is 19 minutes. Its product is a stable isotope of zirconium.	
	(i)	Write a balanced nuclear equation for the decay of strontium-94 into yttrium.	[2
	(ii)	Explain what is meant by the statement strontium-94 has a half-life of 75 s.	[2
	······		

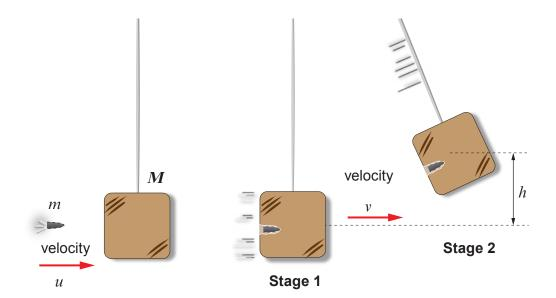


(iii)	Explain whether long-term safety precautions are required for the disposal of the waste product strontium-94. [2]	Examine only
		14
		14



[2]

7. The velocity of a bullet can be determined by firing it into a suspended wooden block. As the bullet enters the block it will cause it to swing through a height, h. This is shown in the diagram below.



State the law of conservation of momentum.

	(ii) Explain whether this law applies to the block as it swings up.	[1]
(b)	Discuss whether kinetic energy is conserved in both stages of the process.	[2]



(a)

(c)	The mass of a bullet is 16 g. It is fired at a velocity, u into a stationary wooden block of
	mass 2.5 kg. The combined bullet and block start to move with a velocity, v. The block
	swings through a height, h , equal to 11.9 cm before it comes to rest again.

Use the information above and equations from page 2 to answer the following questions. $(g = 10 \text{ m/s}^2)$

(i) Calculate the velocity, v.

[4]

[4]

Velocity, $v = \dots m/s$

(ii) Use your answer in part (i) to calculate the velocity, *u*, of the bullet.

Velocity, $u = \dots m/s$

13

END OF PAPER



Question	Additional page, if required.	Examiner
number	Additional page, if required. Write the question number(s) in the left-hand margin.	only
		1
		1
l		1

