Surname	Centre Number	Candidate Number
First name(s)		0

### GCSE – CONTINGENCY

3400U40-1

wjec

WEDNESDAY, 22 JUNE 2022 – AFTERNOON

### **BIOLOGY – Unit 2:**

Variation, Homeostasis and Micro-organisms

### FOUNDATION TIER

1 hour 45 minutes

For Exa	For Examiner's use only				
Question	Maximum Mark	Mark Awarded			
1.	7				
2.	9				
3.	9				
4.	7				
5.	9				
6.	7				
7.	12				
8.	10				
9.	10				
Total	80				

#### ADDITIONAL MATERIALS

In addition to this paper you may require a calculator and a ruler.

#### **INSTRUCTIONS TO CANDIDATES**

Use black ink or black ball-point pen. Do not use gel pen or correction fluid.

You may use pencil for graphs and diagrams only.

Write your name, centre number and candidate number in the spaces at the top of this page.

Answer all questions.

Write your answers in the spaces provided in this booklet. If you run out of space, use the additional pages at the back of the booklet, taking care to number the question(s) correctly.

#### INFORMATION FOR CANDIDATES

The number of marks is given in brackets at the end of each question or part-question. Question 7(b)(ii) is a quality of extended response (QER) question where your writing skills will be assessed.



		Answer <b>all</b> questions.	Examine only
<b>1</b> . (a)		following statements relate to micro-organisms and disease. Ing a ruler, draw lines to join each term with its correct meaning. [2	]
Teri	m	Meaning	
Lympho	ocyte	A micro-organism which causes disease	
Patho	gen	A medicine that kills bacteria	
Antibi	otic	A type of white blood cell	
Antig	en	A molecule recognised by the immune system	
(b)	State	e <b>two</b> ways that micro-organisms can be spread between people. [2	]
(C)	(i)	State the type of micro-organism that causes Chlamydia. [1	]
	(ii)	The common cold is caused by a virus. State why antibiotics cannot be used to treat the common cold. [1	]
	 (iii)	<u>Underline</u> <b>one</b> reason why doctors are now prescribing fewer antibiotics. [1	 ]
		Bacteria are becoming immune to the antibiotics.	
		Bacteria are becoming resistant to the antibiotics.	
		Humans are becoming immune to the antibiotics.	
		Humans are becoming resistant to the antibiotics.	
			7



**BLANK PAGE** 

## PLEASE DO NOT WRITE ON THIS PAGE



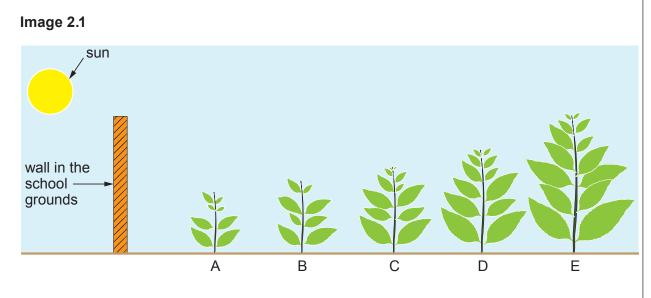
3400U401 03

PMT



3

**2.** Amber and Mark carried out an experiment. They investigated how the distance from a wall in the school grounds affected the height of plants. They grew five plants at different distances from the wall. This is shown in **Image 2.1**.



They measured the height of the plants after 1 year. The results are shown in **Table 2.2**.

#### Table 2.2

Plant	Distance from wall (m)	Height of plant (cm)
A	1	20
В	2	33
С	3	39
D	4	54
E	5	64

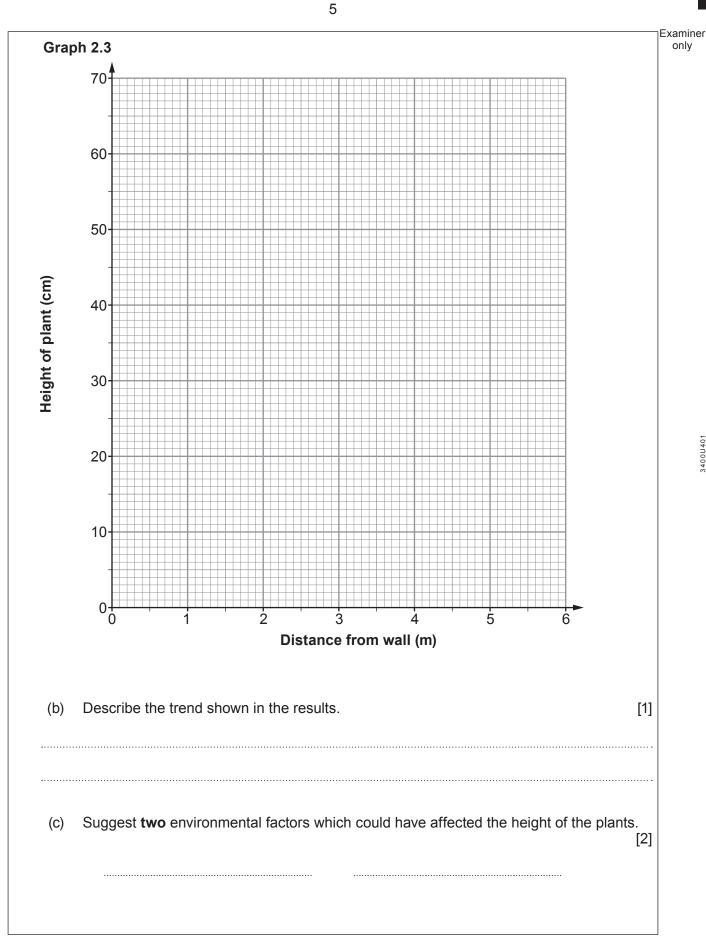
(a) Use the results in **Table 2.2** to draw a line graph on **Graph 2.3** by:

[3]

- (i) plotting the points;
- (ii) joining the plots using a **ruler**.



3400U401 05





(d)	Suggest <b>one</b> way in which Amber and Mark could improve their confidence in the results.	[1]	Examiner only
(e)	Amber and Mark did another experiment in a laboratory. They gave five plants differ carbon dioxide concentrations. They measured the heights of the plants after one year the second sec	ent ear.	
	Identify the following for this experiment:		
	(i) Independent variable	[1]	
	(ii) Dependent variable	[1]	
			9
			9



3400U401 07

Examiner only

**3.** Malaria kills a large number of people in the world each year. It is caused by the single celled organism called *Plasmodium*, which is spread by female mosquitoes (*Anopheles gambiae*).



Female mosquito (Anopheles gambiae)

In 1898, some Italian scientists developed a method to control malaria which they called bonifica. They used this approach in a small test area in Italy.

Bonifica involved:

- spraying insecticides in people's houses;
- hanging mosquito nets in windows of houses;
- pouring petrol on the water in the marshes, where mosquitoes reproduce.

There were 99 new cases of malaria in the test area during the year before bonifica. In the year after there were no new cases.

More recently, anti-malarial tablets have been developed along with a vaccine against *Plasmodium* and the use of biological control.

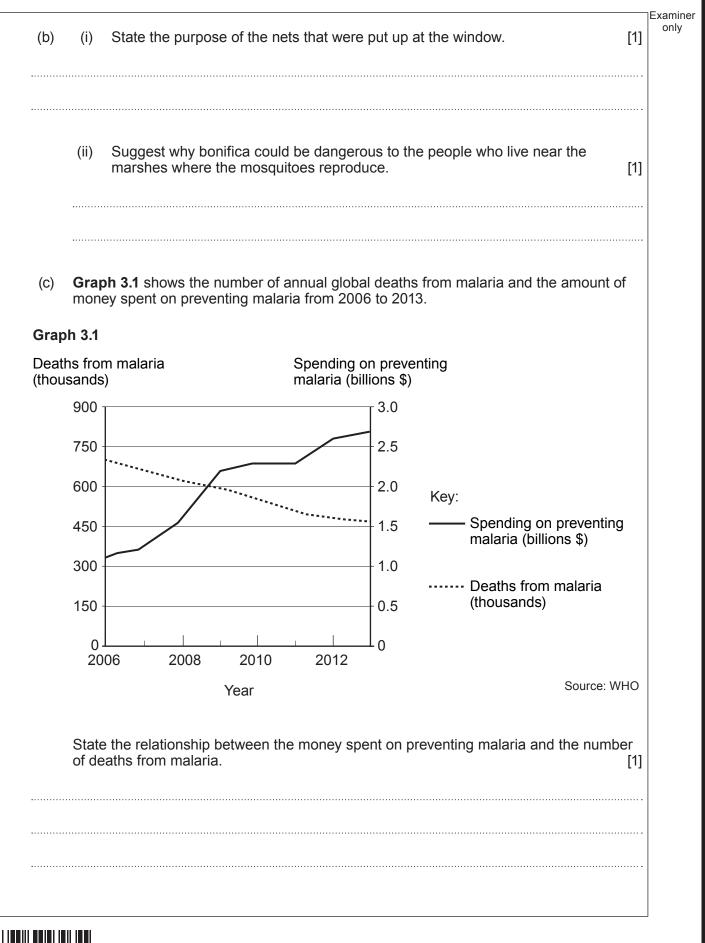
(a) (i) Use the information above to complete the following table by writing True or False against **each** statement. [3]

Statement	True or False
In 1899 there were no new malaria patients in the test area.	
Insecticides kill <i>Plasmodium</i> .	
There is evidence that bonifica was successful.	
<i>Plasmodium</i> is passed directly from person to person.	

(ii) State the genus of the mosquito that spreads *Plasmodium*.



[1]



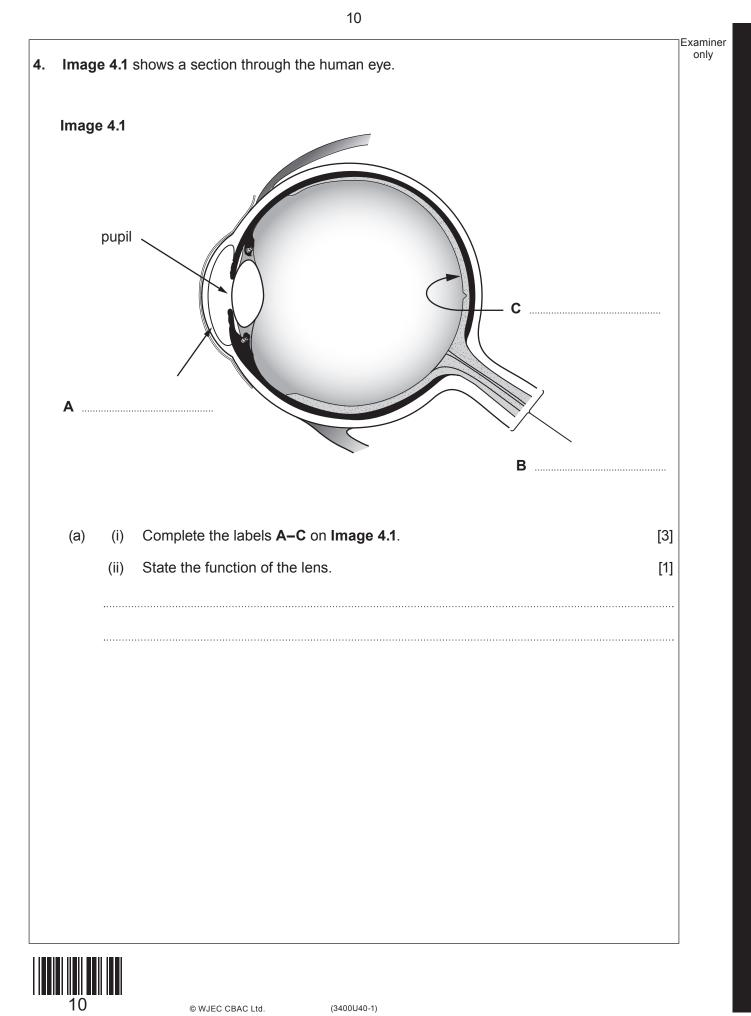
© WJEC CBAC Ltd.

08

(d)	biological control.	n methods used to contract to contract to contract to complete t		clude the use of vaccin tences.		Examiner only
	starving	preventing	killing	protecting		
	Vaccines work by		a person getting	malaria.		
	Biological control w	orks by	the mos	squito that is spreading	g malaria.	
						9

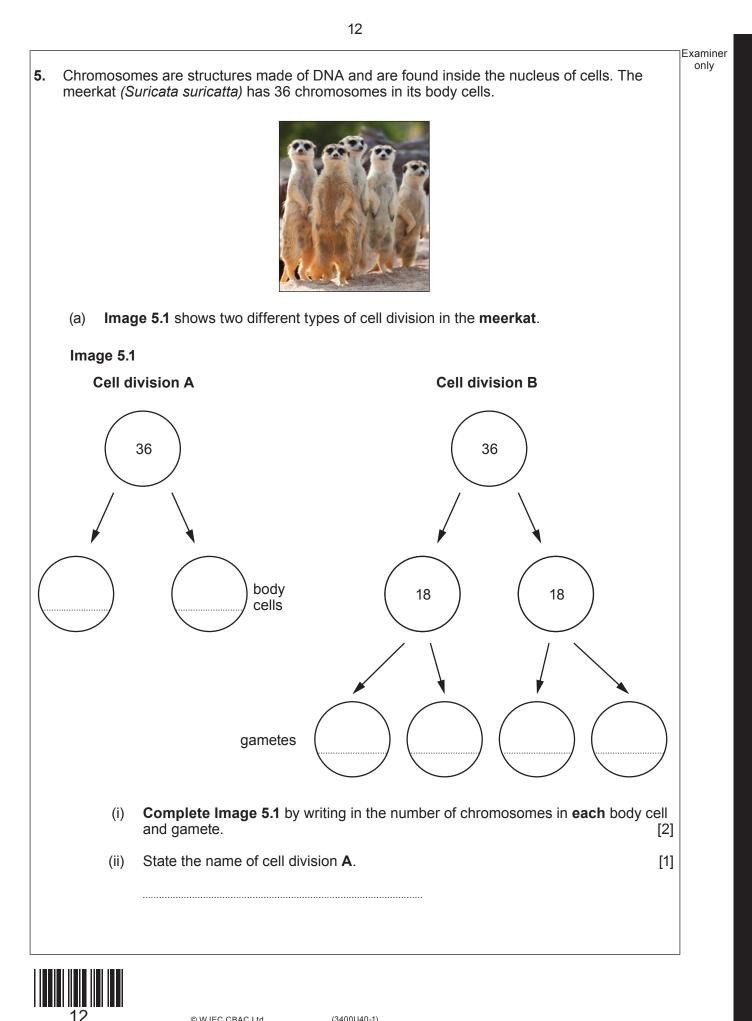
3400U401 09






(b)	The pupil allows light to enter the eye. The pupil can change in diameter depending on the light intensity. <b>Image 4.2</b> shows the appearance of the front of the eye in dim light.	TExaminer only
Ima	ge 4.2	
	pupil	
	Use the following information to calculate the area of the pupil. [2]	
	radius, $r = 4.0 \text{ mm}$ area of pupil = 3.14 × $r^2$	
	Area of pupil = mm²	1000
(C)	State what would happen to the area of the pupil if a bright light is directed into the eye. [1]	
		7









Examiner

(c) Scientists use DNA profiling to find out how closely related different species of animals are. The DNA profiles of three different animals are shown in **Image 5.3**.

	meerkat	mongoose	hyena		
			—		
	—				
	1				
ques	stions:		vledge to answer the follow		
Use ques (i)	stions: State the <b>two</b> anima		vledge to answer the followed		[2]
ques	stions: State the <b>two</b> anima Animals	als which are most close	ely related. Explain your a	nswer.	
ques	stions: State the <b>two</b> anima Animals	als which are most close		nswer.	
ques	stions: State the <b>two</b> anima Animals	als which are most close	ely related. Explain your a	nswer.	
ques (i)	stions: State the <b>two</b> anima Animals Explanation	als which are most close	ely related. Explain your a	nswer.	
ques (i)	stions: State the <b>two</b> anima Animals Explanation	als which are most close	ely related. Explain your a	nswer.	
ques (i)	stions: State the <b>two</b> anima Animals Explanation	als which are most close	ely related. Explain your a	nswer.	



# **BLANK PAGE**

## PLEASE DO NOT WRITE ON THIS PAGE



Examiner only

**6. Image 6.1** shows a BATAK machine being used to measure an individual's reactions.

#### Image 6.1



The method for using the BATAK machine is:

- The lights in the buttons flash randomly, for differing lengths of time.
- The individual has to hit each button when it flashes.
- The number of lights successfully hit in 1 minute is recorded.

**Table 6.2** shows the results recorded for five year 11 students. Use the data to answer the questions that follow.

#### Table 6.2

Name	Ni	umber of lights hit su	uccessfully in 1 minu	ite
Name	Attempt 1	Attempt 2	Attempt 3	Mean
Sean	31	34	39	35
Mark	36	38	41	
Eleri	40	41	42	41
Gwen	29	35	40	35
Gruffydd	21	22	23	22

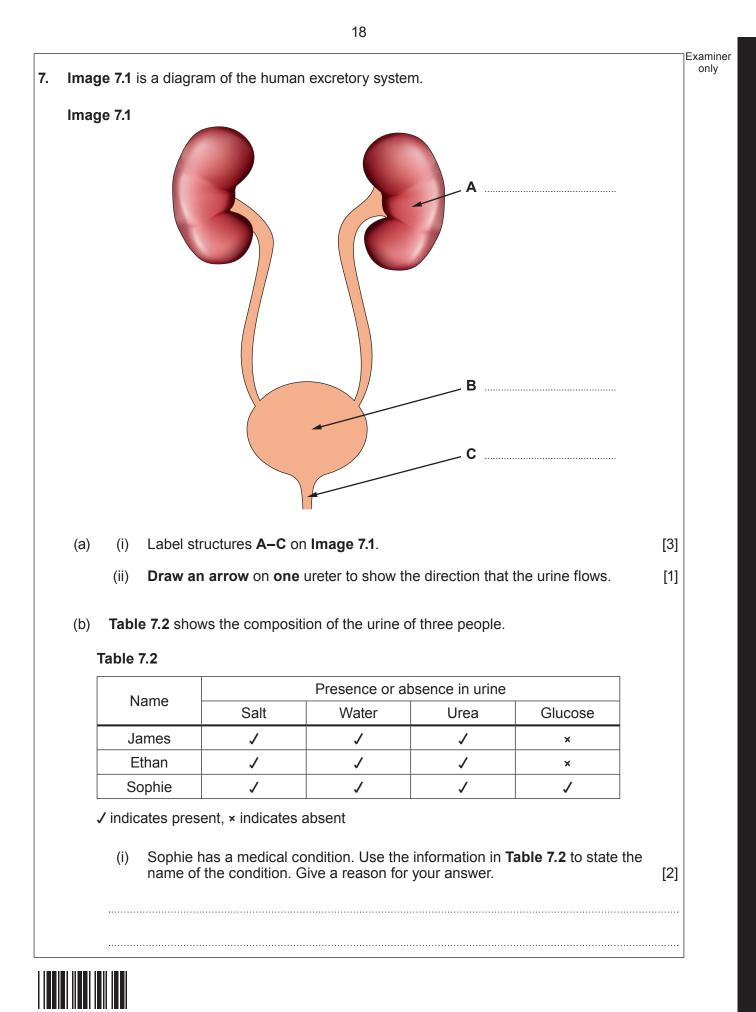
All the students except Gruffydd did their test during the first lesson of the day. Gruffydd did his test in the last lesson of the day.

(a) Calculate the mean number of lights hit in 1 minute by Mark.
Write your answer to the nearest whole number in Table 6.2.
Space for working





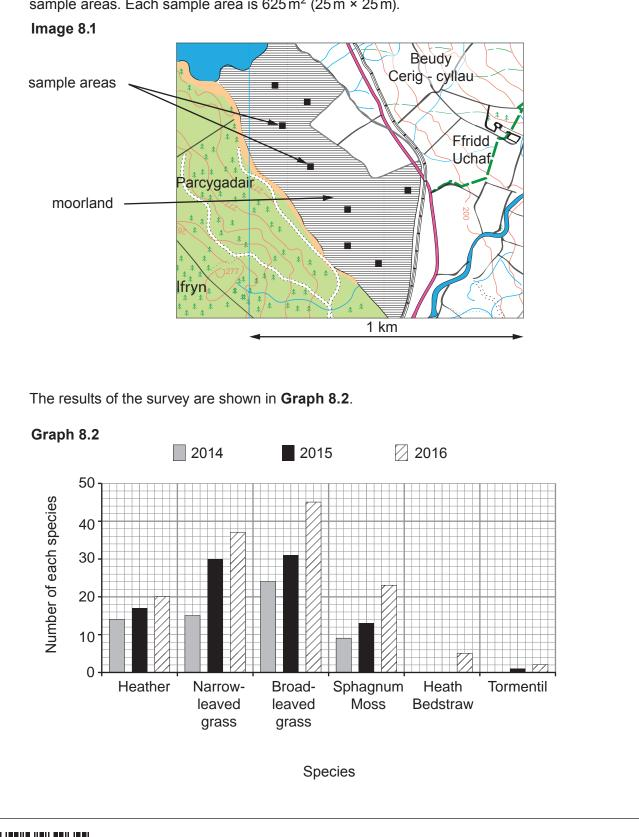
			Examiner only
(b)	State the name of the student with the fastest reactions.	[1]	·
(C)	Suggest why Gruffydd's results are not valid in this investigation.	[1]	
(d)	State <b>two</b> other variables that should have been controlled in this method.	[2]	
(e)	State <b>two</b> properties of reflex actions.	[2]	
			7
		Tur	
17	© WJEC CBAC Ltd. (3400U40-1)	Turn over.	



(ii)	Describe how a sample of urine could be tested for the presence of glucose. You must describe how you would use all the apparatus in the diagram and the colour that would be observed for Ethan's and Sophie's samples. [6 QER]	Examin only
	eye protection boiling tube holder water bath	
	boiling tubes in rack Bunsen burner	
Benedict's reag	gent Ethan's urine Sophie's urine sample sample	
		12



8. A group of students investigated the biodiversity of a moorland over a period of three years. Two years before the investigation started, the drainage ditches in the moorland had been closed in order to increase the water content of the land. **Image 8.1** is a map showing the moorland (shaded area) being investigated. The black squares represent locations of eight sample areas. Each sample area is 625 m<sup>2</sup> (25 m × 25 m).





(a)	Desc plant	cribe the method that the students would have used to investigate the abundance of species in the moorland.	
(b)	(i)	Calculate the percentage change in narrow-leaved grass between 2014 and 2016 [2	
		Percentage change =	%
	(ii)	State <b>two</b> pieces of evidence that show that the biodiversity of the moorland increased between 2014 and 2016. [2	2]
(C)	(i)	Suggest why the students sampled several areas over the whole moorland. [1	1]
	(ii)	Suggest how, over the three years, the students made sure the investigation was a fair test.	
			  [
			-
		© WJEC CBAC Ltd. (3400U40-1) Turn ove	

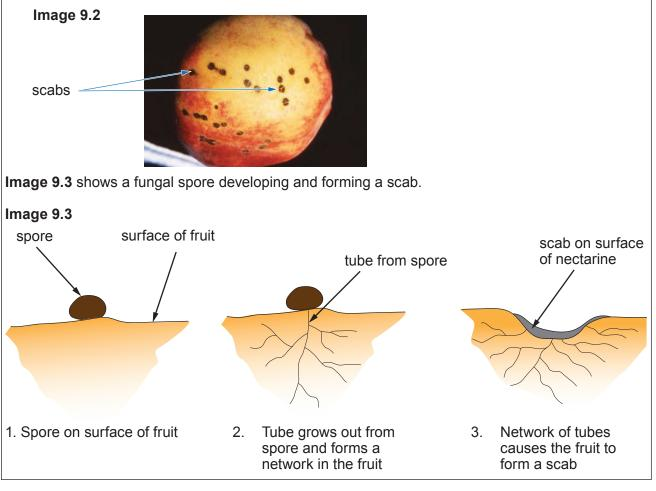


**9.** A peach is a fruit which has tiny hairs on its surface. A nectarine is a type of peach where the hairs are absent. The production of hair on the surface is controlled by a single gene. A dominant allele codes for the production of hair. A mutation to this gene produces a recessive allele which does not produce hair. **Image 9.1** is a picture produced by an electron microscope showing the hair growing on the surface of a peach.





Peach scab disease is caused by the fungus *Cladosporium carpophilum* and can affect both peaches and nectarines. Fungi reproduce by producing spores, which are spread by wind and rain. When the spore lands on the surface of a fruit, the fungus begins to grow and scabs soon develop. Nectarines are more likely than peaches to develop scab disease. **Image 9.2** is a picture of a nectarine showing scabs caused by *Cladosporium carpophilum*.





(a)	(i)	State why scientists use the name <i>Cladosporium carpophilum</i> rather than the common name peach scab when discussing this disease.	[1]
	(ii)	Using all the information given, suggest why nectarines are more likely than peaches to develop scab disease.	[2]
(b)		State what is meant by the term allele.	[1]
	(ii)	State what is meant by a mutation.	[1]
	(iii)	Give <b>one</b> example of an <b>environmental</b> factor which increases the rate of mutations.	[1]
		Continued overleaf	



	Key: <b>H</b> = allele for hairy fruit	
	h = allele for hairless fruit	
	Phenotype = peach tree × peach tree	
	Genotype = ×	
	Gametes	
(ii)	Using your answer from the Punnett square above, state the probability of producing a nectarine tree from this cross.	[1]
	Probability =	
		-
	END OF PAPER	



# **BLANK PAGE**

## PLEASE DO NOT WRITE ON THIS PAGE



Question number	Additional page, if required. Write the question number(s) in the left-hand margin.	Examiner only
	······	



Question number	Additional page, if required. Write the question number(s) in the left-hand margin.	Examine only



Question number	Additional page, if required. Write the question number(s) in the left-hand margin.	Examiner only

